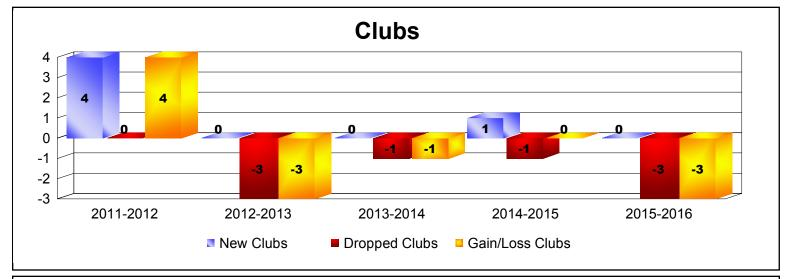
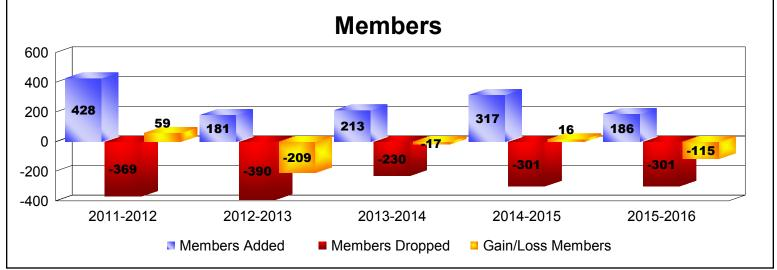
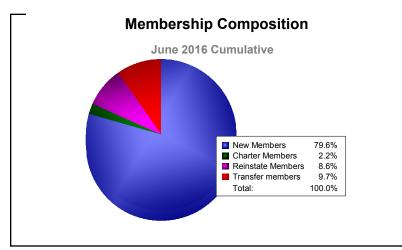
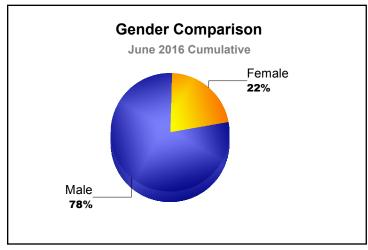
District 4 A1 As of June 2016 Cumulative

Year	New Clubs	Dropped Clubs	Gain/ Loss Clubs	New Members	Charter Members	Reinstate Members	Transfer Members	Total Member Added	Total Members Dropped	Gain/ Loss Members
2011-2012	4	0	4	204	187	11	26	428	-369	59
2012-2013	0	-3	-3	156	6	13	6	181	-390	-209
2013-2014	0	-1	-1	181	9	13	10	213	-230	-17
2014-2015	1	-1	0	229	60	5	23	317	-301	16
2015-2016	0	-3	-3	148	4	16	18	186	-301	-115
Average	1	-2	-1	184	53	12	17	265	-318	-53









MBR0065 Page 1 of 1 9/15/2016 10:41:02AM